COMPETITIVE PRICING TRACKER

FOR THE MONTH OF

AUGUST 2011

Booking Date: July 18th 2011 ~ Travel Date: October 13th 2011

By Faye M. Cash, Senior Analyst - MOT



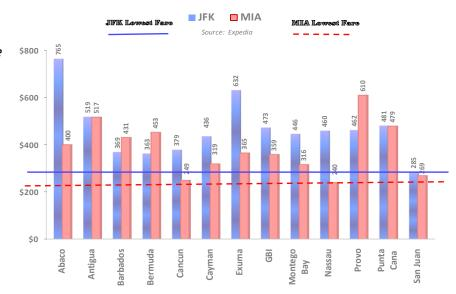
After a five month hiatus, the price tracker is back with several changes. The focus has shifted from reporting competitive pricing one month out to three months out.

Analysis will focus on the month of October 2011. However the snapshot airfares will be report for the three months i.e. Aug, Sep and Oct. A competitive analysis of the air seat capacity will be reviewed for those three months to garner any correlation with respect to airfares. Trend reports will reappear when enough historical data has been collected.

Airfares from JFK and MIA

Business News
Vol 2 Issue No. 1
THE bahamas

As of October 13, 2011



TIOTB Fare Trends for October 13, 2011

- The best NAS/MIA airfare is \$240, nonstop on Bahamasair, an increase of 9% y-o-y. The best NAS/JFK airfare is \$460 one-stop on JetBlue, up 31% y-o-y.
- The best GBI/MIA airfare is \$359, nonstop on American, an 11% increase y-o-y. The best GBI/JFK airfare is \$473, one-stop on AA, down 2% y-o-y.
- The best MHH/MIA airfare is \$400 one-stop on Bahamasair, up 11% y-o-y. The best MHH/JFK airfare is \$765, two-stops on American, a 39% increase y-o-y.
- The best GGT/MIA airfare is \$365 one-stop on Bahamasair, down 1% y-o-y. The best GGT/JFK airfare is \$473, one-stop on AA, up 15% y-o-y.

			Y-O-Y
MIA	Oct-10	Oct-11	diff
Abaco	359	400	11%
Antigua	382	517	35%
Barbados	382	431	13%
Bermuda	398	453	14%
Cancun	382	249	-35%
Cayman	316	319	1%
Exuma	370	365	-1%
GBI	323	359	11%
Montego Bay	267	316	18%
Nassau	221	240	9%
Provo	435	610	40%
Punta Cana	610	479	-21%
San Juan	244	269	10%
AVERAGE	345	385	12%

			Y-O-Y
JFK	Oct-10	Oct-11	diff
Abaco	552	765	39%
Antigua	444	519	17%
Barbados	337	369	9%
Bermuda	288	363	26%
Cancun	477	379	-21%
Cayman	343	436	27%
Exuma	551	632	15%
GBI	483	473	-2%
Montego Bay	376	446	19%
Nassau	351	460	31%
Provo	558	462	-17%
Punta Cana	528	481	-9%
San Juan	277	285	3%
AVERAGE	416	467	12%

NB. Due to the ongoing dispute in the US over the debt ceiling, federal airline taxes expired on 22/7/11, so pax from/to the US will see a decrease in ticket taxes (~ \$40 to NAS). See appendix 5. Also BAH gov ticket taxes will show a net decrease of \$2 in October 2011.

Snapshot Air Fares from Miami									
Destination	18-Aug-11	15-Sep-11	13-Oct-11						
Antigua	\$769	\$507	\$517						
Barbados	\$516	\$431	\$431						
Bermuda	\$453	\$453	\$453						
Cancun	\$367	\$240	\$249						
GBI	\$354	\$354	\$359						
GGT, Exuma	\$438	\$360	\$365						
Grand Cayman	\$319	\$319	\$319						
Marsh Harbour	\$478	\$405	\$400						
Montego Bay	\$456	\$346	\$316						
Nassau	\$226	\$234	\$240						
Provo	\$610	\$610	\$610						
Punta Cana	\$471	\$598	\$479						
San Juan	\$304	\$245	\$269						
Average	\$443	\$392	\$385						

Snapshop Airfares from JFK									
Destination	18-Aug-11 15-Sep-11		13-Oct-11						
Antigua		\$409	\$519						
Barbados	\$386	\$369	\$369						
Bermuda	\$423	\$295	\$363						
Cancun	\$542	\$377	\$379						
GBI	\$455	\$468	\$473						
GGT, Exuma	\$665	\$627	\$632						
Grand Cayman	\$436	\$436	\$436						
Marsh Harbour	\$773	\$717	\$765						
Montego Bay	\$621	\$446	\$446						
Nassau	\$444	\$405	\$460						
Provo	\$379	\$460	\$462						
Punta Cana	\$586	\$406	\$481						
San Juan	\$329	\$285	\$285						
Average	\$503	\$438	\$467						

This report reviews the <u>air fare</u> and <u>package pricing</u> (airfare and hotel) from New York (**JFK**) and Miami (**MIA**) to selected competitive markets against TIOTB. The package is assessed for a 3 day/4 night stay, per person with a travel departure on Thursday and return on Sunday – *based on two people travelling*.

This assessment is carried out in the middle of each month for a travel date during the following month using **expedia.com**. Please note the booking date as this snap shot pricing reported may differ when reviewed at a later time. In the airline industry the cost of an airfare and subsequent air packages fluctuate depending on the time of day, day of week and amount of time travel is *booked* away from day of departure. This report covers the travel departure date of October 13th, 2011 from MIA and JFK booked on July 18th, 2010.

The air fare quoted is for the lowest fare for travel on the specified departure date. Where available, the non-stop fare is used except in cases where it is *considerably* greater than a one-stop fare, hence the term "best fare". The rational is that persons travelling will weigh the value of a flight based on the factors of duration, number of stops and cost before selecting a flight.

Properties ranked on Hotel star rating, then lowest package price (JFK)

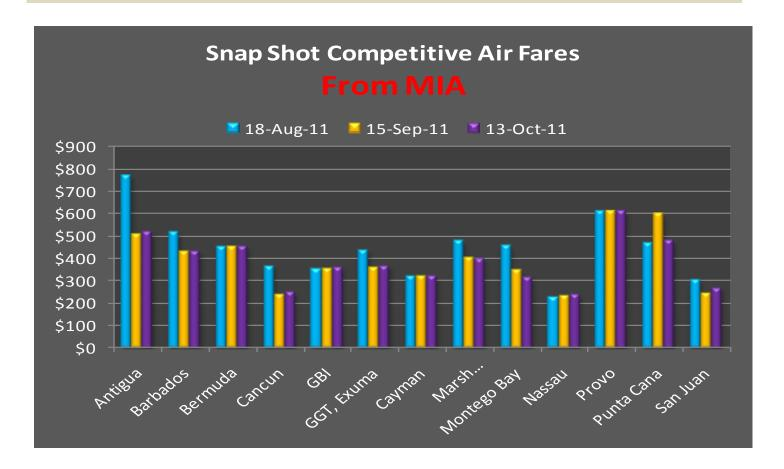
RANK	Hotel	JFK	MIA Destination	Hotel*	Travelers'
ITAITI		J1 IX	WITA Destination	Rating	Opinion
1st	El Conquistador Resort	502	486 San Juan	4	4.1
2nd	Sheraton Nassau Beach	712	489 Nassau	4	4.1
3rd	Radisson Our Lucaya	714	582 GBI	4	3.8
4th	Pelican Bay Resort	724	578 GBI	4	4.3
5th	Hilton Barbados	755	732 Barbados	4	4.4
6th	Atlantis Royal Towers	795	571 Nassau	4	4.4
7th	Hilton Rose Hall Resort	824	799 Montego Bay	4	4.5
8th	RIU Palace	857	765 Punta Cana	4	4.0
9th	The Fairmont Hamilton	969	946 Bermuda	4	4.5
10th	Blue Waters Cove	1,109	1,203 Antigua	4	4.7
11th	Hilton Cancun Golf & Spa~	N/A	N/A Cancun	4	4.5
12th	RIU Bambu	791	710 Punta Cana	3.5	3.7
13th	Abaco Beach Resort & Boat Harbour	987	759 Abaco	3.5	4.4
14th	Toby's resort	547	510 Montego Bay	3	4.4
15th	Amaryllis Beach Resort	561	580 Barbados	3	3.9
16th	Barcelo Tucancun Beach All Inclusive	562	438 Cancun	3	4.0
17th	Shaw Park Beach	611	589 Montego Bay	3	3.6
18th	Sandy Port Beaches	674	451 Nassau	3	3.3
19th	Comfort Suites PI	770	647 Nassau	3	4.1
20th	Comfort Suites 7 Mile Beach	798	540 Cayman	3	4.1
21st	Coconut Beach	832	895 Antigua	3	3.9
22nd	Surf Side Beach Club	999	856 Bermuda	3	3.4
23rd	Peace & Plenty~	N/A	641 Exuma	3	-
24th	Island Palm Resort	587	434 GBI	2.5	3.6
25th	Comfort Suites T&C	644	751 Providenciales	2.5	3.9
26th	Pelican Beach Villas	948	674 Abaco	2.5	4.0
27th	Nassau Palm Hotel	690	443 Nassau	2	2.6
28th	Allamanda Beach Hotel~	N/A	N/A Barbados	2	2.9
	Average Package Price	\$758	\$657	Out of 5	Out of 5

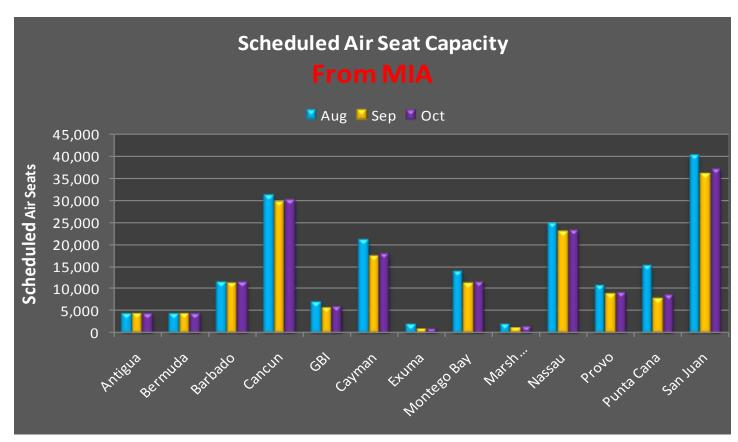
[∼] No Availability for travel dates 13 Oct - 16 Oct, 2011

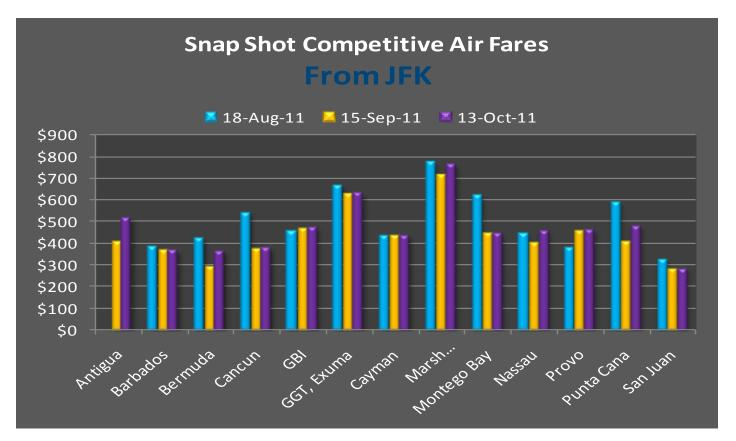
SCHEDULE of Direct Int'l Flights to TIOTB For the Month of August 2011

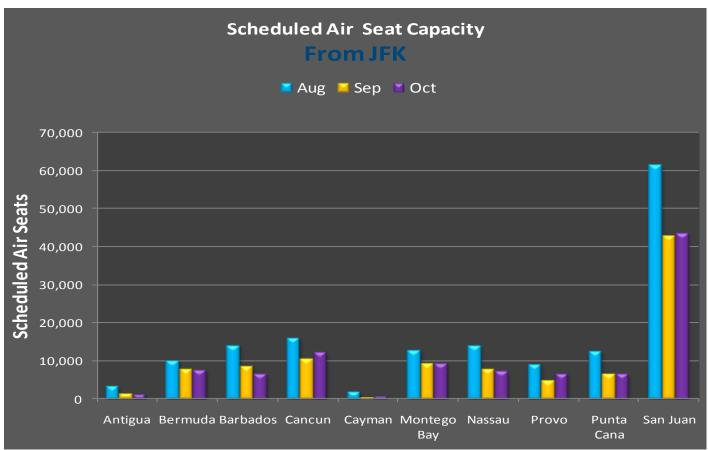
	Andros		North		George	Governor's	Marsh		Treasure	San
CITY AIRPORT	Town	Bimini	Eleuthera	Freeport	Town	Harbour	Harbour	Nassau	Cay	Salvador
Atlanta										
Delta Air Lines				Sa	W, Su			3 x day		
Air Tran								Daily		
Baltimore										
Air Tran								ex M,W,F		
Charlotte										
US Airways				Daily				2 x day		
Dallas/Fort Worth										
American								Daily		
Fort Lauderdale								,		
JetBlue								4 x day		
Continental Connec	Sa	Daily	2 x day	3 x day	Daily	Daily	2 x day	. x day	Daily	
Spirit	Ou	Daily	2 x day	o x day	Dany	Dany	2 x day	Daily		Sa
Bahamasair				2 x day				4 x day		Ga
Grand Cayman				Z X day				+ x day		
-								T W E Co		
British Airways								Tu,W,F,Sa		
Havana, Cabaña										
Cabaña								ex Sa		
Bahamasair								Tu,Th,Su		
Houston										
Continental								Daily		
JFK										
JetBlue								3 x day		
Kingston										
Caribbean Airlines								M,Th,F,Su		
London										
British Airways								ex M,Th		
Miami										
American			Daily	4 x day	Daily		Daily	7 x day	ex Tu,Th,Su	
Bahamasair								3 x day		
Newark										
Continental								Daily		
Orlando										
JetBlue								Daily		
Bahamasair								2 x day		
Panama										
Copa Airlines								ex Tu,F,Su		
Paris										
XL Airways										W
Philadelphia										
US Airways								Daily		
Providenciales, Turks	& Caicos							y		
British Airways								Su		
Air Turks & Caicos								M,W,F		
Western Air				Th,Su				,,.		
Bahamasair				.11,00				Tu,Th,Su		
Toronto								. a, . 11,3u		
Air Canada					Su			Daily		
West Jet					Su			M,W,F,Su		
West Palm Beach								ıvı, vv, r, Su		
							0			
Continental Connection	ris						2 x day			
Bahamasair							ex Tu,W			
Washington, DC										
US Airways								Daily		

Source: SABRE Solutions









1 NB. There are no direct seats from JFK to GBI, Marsh Harbour or Exuma

Fort Lauderdale Airfares vs Miami

Booking	Travel						Connecting		FLL Air	MIA Air
Date	Date	Year	Origin	Destination	Airline	Stops	City	Hotel	Fare	Fare
18-Jul	13-Oct	2011 I	FLL	Nassau	Bahamasair	Non-stop	-		\$219	\$240
18-Jul	13-Oct	2011 I	FLL	San Juan	JetBlue	Non-stop	-		\$269	\$269
18-Jul	13-Oct	2011 I	FLL	GBI	Bahamasair	Non-stop	-		\$265	\$359
18-Jul	13-Oct	2011 I	FLL	Montego Bay	Caribbean Airlines	Non-stop	-		\$316	\$316
18-Jul	13-Oct	2011 I	FLL	Cancun	JetBlue	Non-stop	-		\$244	\$249
18-Jul	13-Oct	2011 I	FLL	Exuma	Gulfsream	Non-stop	-		\$433	\$365
18-Jul	13-Oct	2011 I	FLL	Bermuda	Continental	1 Stop	EWR		\$522	\$453
18-Jul	13-Oct	2011 I	FLL	MHH	Gulfsream	Non-stop	-		\$473	\$400
18-Jul	13-Oct	2011 I	FLL	Antigua	Caribbean Airlines	1 Stop	KIN		\$549	\$517
18-Jul	13-Oct	2011 I	FLL	Barbados	Caribbean Airlines	1 Stop	POS	+ 1 day	\$650	\$431
18-Jul	13-Oct	2011 I	FLL	Cayman	US Airways	1 Stop	CLT		\$714	\$319
18-Jul	13-Oct	2011 I	FLL	Providenciales	US Airways	1 Stop	CLT		\$696	\$610
18-Jul	13-Oct	2011 I	FLL	Punta Cana	US Airways	1 Stop	CLT		\$663	

POS: Port of Spain, Trinadad CLT: Charlotte, North Carolina EWR: Newark KIN: Kingston

Ticket Taxes	From MIA	From JFK
Abaco	46	60
Antigua	44	58
Barbados	62	51
Bermuda	50	62
Cancun	69	69
Cayman	71	85
Exuma	46	60
GBI	<i>78</i>	<i>87</i>
Montego Bay	76	76
Nassau	74	74
Provo	84	84
Punta Cana	102	102
San Juan	14	14
AVERAGE	63	68